



For Mac

**Step 1:** Order Corel WinZip Pro for Mac on the website. You can find your download in your account under "Orders". This is also where you can feel your license code.

Bestellingen				
05-01-2024				Verzonden
	Corel WinZip Pro voor Mac	ٹ	Downloaden	Verzonden
		٩	Toon licentie code	

**Step 2:** Click on the "Download WinZip Mac Edition 11.0" button, the installation file will now download.

	SUBF DRIVE	Add to surfdrive.surf.nl 🔹 🕹 Downloaden
	Download WinZip Mac Edition 11.0.dmg (33.7 MB)	
Directe link		

Step 3: Click on the downloaded file, WinZip will now install.



**Step 4:** Drag the WinZip file to the "Applications" folder.





Step 5: Double click on the "Applications" folder, it will now open. Click on WinZip.

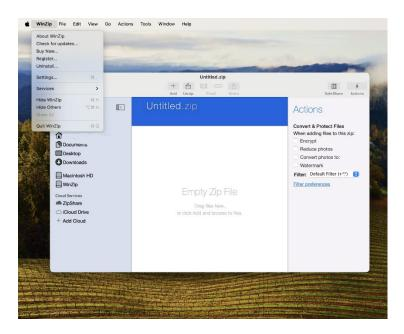


**Step 6:** You will now be asked if you want to send data to WinZip in case of an error. If you agree to this, check the box. If you do not agree, you do not have to check the box. Accept the license agreement by clicking on "Agree".





**Step 7:** Activate your license by clicking on "WinZip" on the top left of your screen, then click on "Register". The registration screen will now open.

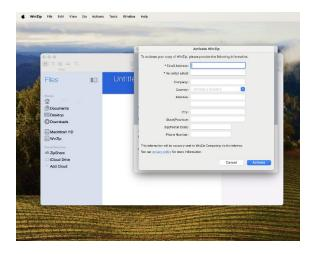


**Step 8:** In the first field, enter your name. In the second field, enter the license code you received with your order. You can find it in your account under "Orders". Then, click on "Register".

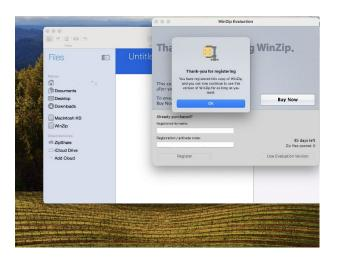
	• 0 0	WinZip Evaluat	tion
Files		k you for tryin	ng WinZip.
Places Documents Desktop	after your e	WinZip will not work valuation period expires.	Buy Now
O Downloads	Buy Now.		Buy Now
Macintosh HD	Already purch Registered to n		
Cloud Services	Registration / a	tivate code:	45 days left Zip files opened: 0
Gloud Drive     Add Cloud	Re	gister	Use Evaluation Version



**Step 9:** You will now be redirected to the WinZip activation page. Enter the required information and click on "Activate".



**Step 10:** You will now get a notification saying your license has been successfully activated. Click on "OK".



Step 11: Your license is activated, you can now use WinZip!

Be III III VE Vow	+ pt px (co + Add textp find) true	El # Boltobaro Actions
Filos 🗈		Actions
Decements Decements		Convert & Protect Files When adding files to this zip: Encrypt Reduce photos Convert photos to: Watermark
Macintosh HD		Filter: Dofault Filter (+V)
Cloud Sorvices	Empty Zip File	
Cloud Drive Add Cloud	Drag files here, or old-Add and browse to files.	



